

# OX/70-G4

#### **TECHNICAL DATA**

Voltage		
nominal	70	kV
maximum for test	85	Αν
Inverse voltage nominal	70	
maximum for test	85	kV
Focal spot (IEC 60336:2005)	0.4	mm
Filament characteristics	2.5 - 5.0	V
	2.0 - 3.0	Α
Nominal anode input power at 0.1 s (DC)	560	W
Maximum dissipation on grid resistor	4	W
Anode material	tungsten	
Target angle	16	0
Anode heat storage capacity	7000	J
Maximum anode cooling rate	110	W
Maximum continuos anode current	8	mA
Inherent filtration	0.5 mm Al	
Maximum diameter	30	mm
Overall length	78	mm
·		

#### **GENERAL INFORMATIONS**

When mounting tube inserts adopt proper caution, in order to avoid glass bulb breaking and fragments projection. Please use protective gloves and glasses.

Tube insert connected to H.V. supply is a radiation source; he sure to take all necessary safety.

Tube insert connected to H.V. supply is a radiation source: be sure to take all necessary safety cautions

- > Wash thoroughly with alcohol the external surface of tube insert (care of fire risk). Avoid contact of dirty surfaces with cleaned tube insert. Remove any labels on the glass bulb.
- > Clamp system inside housing or self-contained units must not mechanically stress the tube.
- > After installation, check the right working of the tube (no fluctuation of tube current nor crackling)
- > Comply with insert thermal parameters, planning and programming the exposure parameters and cooling pauses. Housing or self-contained units must be provided with an adequate thermic protection.
- > Voltages indicated in charts are valid for transformer supplied with ground center.
- > It is extremely important to observe the connection diagram and the grid resistor value. Any change could modify the dimensions of the focal spot, also varying diagnostic performances or overloading anode target.
- > Tube inserts contain environment polluting materials, particularly lead liner tubes. Please apply to qualified operator for waste disposal, according to local regulation requirements.

#### INCIDENT REPORT ACCORDING TO 93/42/EEC MEDICAL DEVICES DIRECTIVE

In order to comply with CE marking requirements, end users have to report to local Competent Authority all the informations about possible incidents involving the device, regarding any deterioration in its characteristics and performances, as well as any inaccuracies in this documentation, which might lead to or might have led to the death of patient / user or a deterioration in his state of health. This information must be promptly reported also to C.E.I. in order to start manufacturer reporting, as per above mentioned directive.

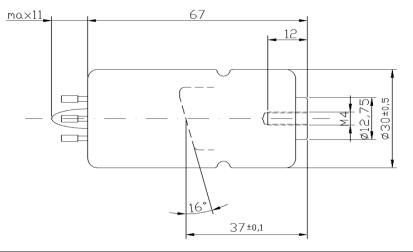


this mark assures device conformity to EC Directive 93/42 on Medical Devices Safety

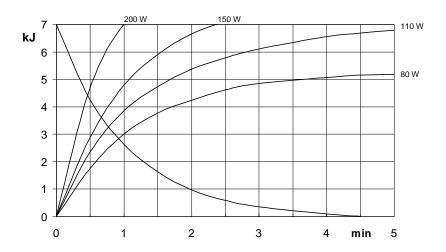




### **DIMENSIONS**

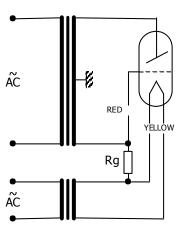


### **THERMAL CURVES**

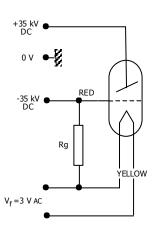


## **CONNECTIONS**



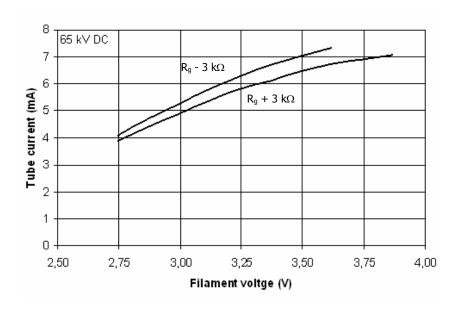


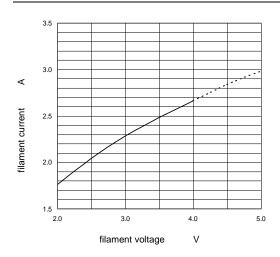




# OX/70-G4

#### **FILAMENT AND EMISSION CHARACTERISTICS**





#### **RATING CHARTS**

